## Participatory monitoring & evaluation:

## Using outcome mapping as a monitoring tool

Re-SAP Meeting 18<sup>th</sup> January, 2011 Coconut Grove Regency Hotel, Accra

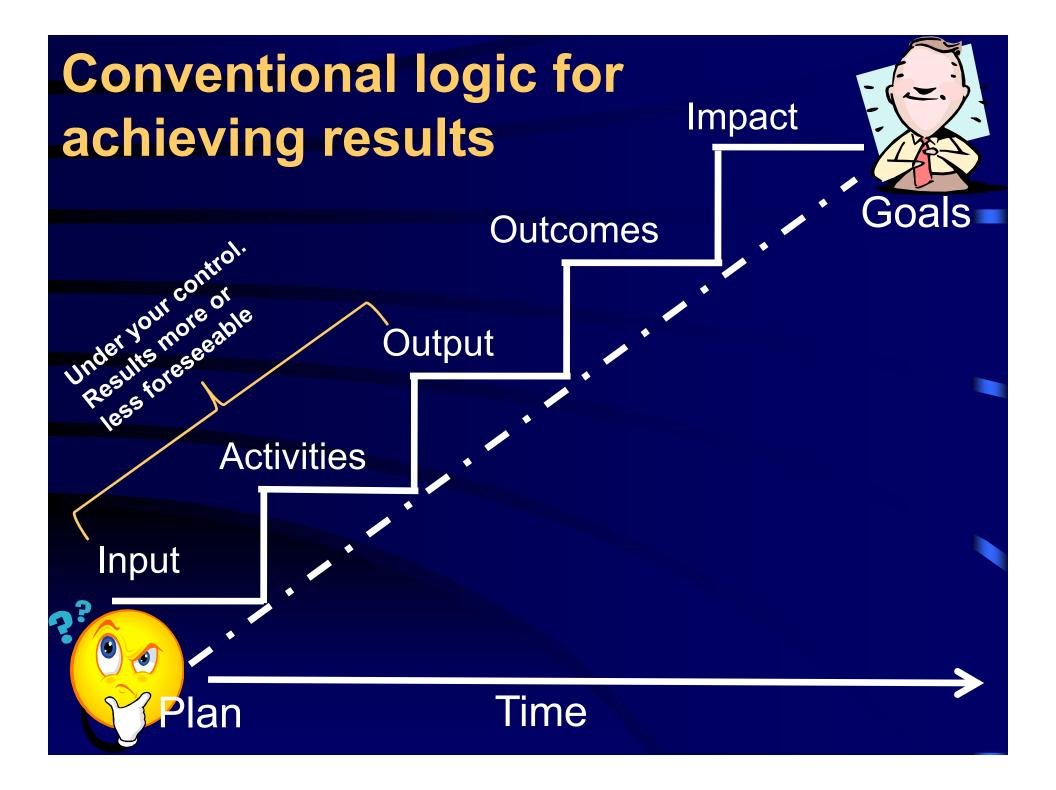
## **Project Monitoring**

Monitoring represents an on-going activity to track project progress against planned tasks.

It aims at providing regular oversight of the implementation of an activity (input delivery, work schedules, targeted outputs, etc)

through routine data gathering, analysis and reporting.





## **Outcome mapping**

#### Intentional design

- Step 1: Vision
- Step 2: Mission
- Step 3: Boundary partners
- Step 4: Outcome Challenges
- Step 5: Progress Markers
- Step 6: Strategy Maps
- **Step 7: Organizational Practice**

## Outcome & performance monitoring

Step 8:Monitoring PrioritiesStep 9:Outcome JournalsStep 10:Strategy JournalStep 11:Performance Journal

#### **Evaluation planning**

Step 12: Evaluation plan


Vision: An ambitious goal towards which the project will contribute

**Provides inspirational focus** 

**Mission:** 

describes how program intends to support the vision

the set of activities through which the project will seek to do so



Outcome mapping terminologies and have little in common with vision and mission statements used in strategic planning!

Sometimes referred to as essays

The two guide us in setting our progress markers (important)

See example of vision in your document

## **Boundary partners**

Those individuals, organizations or group with whom the program interact directly and anticipates opportunities for influence

Program


#### The real world

#### **Outcome challenge**

describes how the behaviour, relationships, activities etc of individual, group or institution will change if the program is extremely successful

#### **Progress markers**

represent the information that the program can gather in order to monitor achievements toward the desired outcome



		'X' represents baseline						
Sc	Score of 1-5 (1 = low; 5 = high)		'Y' represent rating for DATE					
			'Z' represents rating for DATE					
Pr	ogress markers	1	2	3	4	5	Explanation of rating	
Ex	pect to see							
1.	As the project evolves, the platform continues to reflect the project goals, and includes all relevant stakeholders							
2.	Members meet regularly to share experiences and review progress on the implementation of strategies identified by the platform							
Lik	ce to see							
3.	Members of the platform have incorporated some of the recommendations identified in the adaptation strategies							
4.	Vulnerable groups have access to information or to the process of decision making							
Lo	ve to see							
5.	URAdapt outputs are supporting Accra, Addis Abeba and other Africa cities in making informed decisions to support urban resilience							
6.	Cities enjoy climate change resilient water-based services.							

# Exercise (Ranking)

### **Outcome challenge**

- Decision support for authorities in the form of a decision-support tool and recommendations for adaptation strategies.
- Enrolment of stakeholders particularly vulnerable communities to processes of developing adaptation strategies.
- Identification of roles and responsibilities for implementing collectively designed adaptation strategies.
- Increased knowledge and knowledge-sharing on urban water systems, climate change scenarios and their likeliness of occurrence through new and existing relationships within and across the respective stakeholder organizations to ensure the uptake and sustainability of adaptation strategies

#### The fish soup development story Mother gets together fish, fresh Input vegetables, water pot source of heat etc Mother carefully prepares and Activities cook the soup Soup ready, child taste the most nourishing Output soup in the world Child considers soup delicious and eats fish **Outcomes** soup once every week for the rest of his life Child is healthy and grows to be an adult Impact